# **Data Sheet**

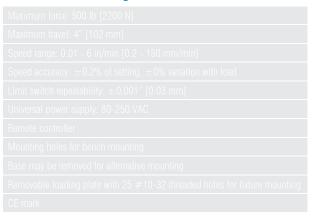
# Test Stand TSFM500-DC / TSFM500H-DC

32-1099 REV 1 Page 1 of

The TSFM500-DC is an advanced motorized test stand offering all the mechanical specifications of the TSFM500. The test stand is designed for compression and tension testing of springs, packaging, metals, fabrics, and other items requiring up to 500 lbF of force. Generous clearance and throat depth accommodate a broad range of sample shapes and sizes. The TSFM500-DC's durable and rigid column minimizes bend, making it particularly well suited for precision spring testing. Other features include a manual fine adjustment knob and a stepper motor that prevents speed variation with load, making testing precise and repeatable.

The TSFM500-DC's controller adds a significant amount of sophistication, including an extended speed range, PC control capability, programmable cycling, auto return, overload protection, and other features.

# **Features / Specifications**



» Digital travel display



» Limit switch kit





The TSFM500-DC is shown in a typical spring testing application, with Model M5-1000 digital force gauge and compression plate.

# **Optional Hardware Features**

# Digital travel display

6" [150 mm] travel, 0.0005" [0.01 mm] resolution, 0.001" [0.03 mm] accuracy, SPC output for automated data collection. For output of travel data to a PC, the following items are required: 09-1066 cable and MRS100A communication adapter.

## ■ Multi-function cable, Series 5/4 gauge to controller

Connects a Series 5 or 4 force gauge to the controller. This single cable is used to transmit set points, overload signals, and force data.

## ■ Serial cable, controller to PC

Bi-directional communication with a PC for computer control. Also sends force data from the controller to a PC.



The TSFM500H-DC is shown set up for a tensile test, with Model M5-1000 digital force gauge and wedge grips.

# Data Sheet

# Test Stand TSFM500-DC / TSFM500H-DC

Model No.

32-1099 REV 1

# **Controller Features**

# ■ Computer Control

An RS-232 port is provided to interface with a PC. The TSFM500-DC accepts a number of commands pertaining to test stand motion and force gauge functions\*. The following additional items are required for PC control:

- Series 5 force gauge
- 09-1056 serial cable (see Optional Equipment)
- 09-1162 multi-function cable (see Optional Equipment)

#### Overload Protection

Protects a force gauge against overload (requires a Series 5 or 4 force gauge and 09-1162 cable). The user programs the desired percentage of full scale of the gauge. Adjustable analog output voltage setting allows the test stand to interface with virtually any force gauge with analog output.

#### ■ Auto-return

The crosshead moves to a limit switch or force set point (requires a Series 5 or 4 force gauge and 09-1162 cable), stops, and reverses direction at maximum speed to the other limit switch or set point.

# Cycling / Dwell Time

The crosshead moves up and down between limit switches or force set points (requires a Series 5 or 4 force gauge and 09-1162 cable). Configurable up to 99,999 cycles. Dwell time allows the operator to program the amount of time, up to 9,999.9 seconds, in 0.1 second intervals, for which the crosshead pauses at limits.

## ■ Programmable UP / DOWN Button Functions

UP and DOWN button operation can be configured in three user-configurable modes: Maintained: a short push produces continuous motion until STOP is pressed, Momentary: crosshead moves only while the button is pressed, and Auto: short push produces maintained motion, while holding down the button will produce momentary motion.

# ■ Independent Up and Down Speeds

Programmable independent speeds for up and down directions

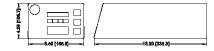
## ■ Selectable Speed Units of Measurement (in/min & mm/min)

## ■ Password Protection

Prevents unauthorized changes to test parameters

\* Contains no integrated travel measurement. Travel information available only through the external TSF001 digital travel display, requiring an additional serial port on the PC. For an integrated solution with full PC control, including travel distance, see test stand model ESM301.

#### CONTROLLER



# **Ordering Information**

nation	•	5	_	 
Description				

\* The TSFM500-DC contains a universal power supply (80 - 240V) and includes a power cord with US plug. Add suffix 'E' for Euro plug, 'U' for UK plug, or 'A' for Australian plug.

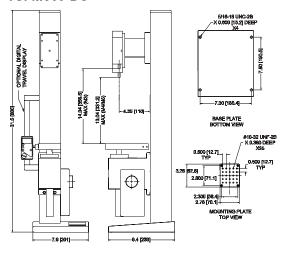
Ex:TSFM500-DCE, TSFM500-DCU, TSFM500-DCA

The TSFM500-DC / TSFM500H-DC is supplied with four hooks (small, medium, large, and extra large), 1/2-20F adapter plate, 2" and 3" compression plates, two couplers (#10-32 coupler and 5/16-18), and wrench set.

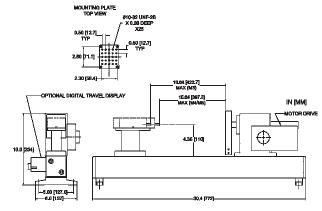
# **Dimensions**

in [mm]

#### TSFM500-DC



#### TSFM500H-DC



Page 2 of 1